Secondary Markets for Private Company Shares: Marketplace Overview and Predictive Capability

Oren Livne

The Leonard N. Stern School of Business Glucksman Institute for Research in Securities Markets Faculty Advisor: Alexander Ljungqvist April 2, 2012

I. INTRODUCTION

The marketplace for private company shares has evolved rapidly over the last few years in response to changing market dynamics and increasing interest in the next generation of large Internet-based companies. This paper provides an overview of the evolution of the private company secondary marketplace in the United States, its current players, and the risks and benefits to those involved. The paper then discusses several companies that have transitioned from secondary market transactions to initial public offerings (IPOs). Finally, this paper evaluates the ability of secondary market data to predict share price changes post IPO.

II. EVOLUTION OF THE MARKETPLACE

A wave of companies is vying for a role in the secondary marketplace for private company shares. Until recently, trading platforms were limited to institutional buyers and most transactions were conducted largely on an ad-hoc basis. Secondary interests in private company shares could be acquired through investment funds or on an individual basis. Shares could be purchased directly from founders, employees, angel investors or general partners of older vintage venture capital funds seeking liquidity. Alternatively, shares could be acquired indirectly, for example, in the form of limited partnership interests.

_

¹ Jose Miguel Mendoza and Erik P. M. Vermeulen, *The 'New' Venture Capital Cycle (Part I): The Importance of Private Secondary Market Liquidity,* Lex Research Topics in Corporate Law & Economics Working Paper No. 1/2011 (May 3, 2011). Available at: http://ssrn.com/abstract=1829835.

³ Hans Swildens, Venture Capital Secondary Funds – The Third Exit Option: A smart way to improve fund performance and unlock hidden value, Industry Ventures LLC White Paper (May 2008). Available at: http://www.industryventures.com/pdf/Venture_Capital_Secondaries_White_Paper.pdf.

⁴ Id.

In 1990, Nasdaq launched PORTAL (Private Offerings, Resales, and Trading through Automated Linkages) as a private institutional marketplace for 144A securities.⁵ 144A is a safe harbor that provides qualified institutional buyers with an exemption from the registration requirements of Section 5 of the Securities Act.⁶ A web-based version of PORTAL was approved by the SEC on July 31, 2007 and began operating on August 15, 2007.^{7,8} At roughly the same time, several investment banks launched their own trading systems. Goldman Sachs launched its GSTrUE (Tradable Unregistered Equity) system in May, 2007.^{9,10} A group of five Wall Street firms (Citigroup, Bank of New York Mellon, Lehman Brothers, Merrill Lynch, and Morgan Stanley) formed OPUS-5 (Open Platform for Unregistered Securities) in August 2007 and were later joined by Bank of America, Credit Suisse, and UBS.¹¹ Several other firms, including JPMorgan Chase and Bear Sterns, launched their own platforms.¹²

In November 2007, Nasdaq and twelve Wall Street firms announced the Portal Alliance. ^{13,14} The alliance formed to merge several different 144A platforms (including

⁵ Self-Regulatory Organizations; The NASDAQ Stock Market LLC; Notice of Filing and Immediate Effectiveness of a Proposed Rule Change to Eliminate Rules Related to Nasdaq's PORTAL Market, Securities and Exchange Commission (Release No. 34-60991; File No. SR-NASDAQ-2009-092) (November 12, 2009). Available at: http://www.sec.gov/rules/sro/nasdaq/2009/34-60991.pdf.

⁶ 17 C.F.R. § 230.144A (2012).

⁷ Order Granting The NASDAQ Stock Market LLC's Application for an Exemption Pursuant to Section 36 of the Securities Exchange Act of 1934, Securities and Exchange Commission (Release No. 34-56176) (July 31, 2007). Available at: http://www.sec.gov/rules/exorders/2007/34-56176.pdf.

⁸ NASDAQ's Electronic Trading Platform for the 144A Private Placement Market is Approved by the SEC: The PORTAL Market Trading System Will Begin Operating On August 15, The Nasdaq Stock Market, Inc. Press Release (August 1, 2007). Available at: http://ir.nasdaqomx.com/releasedetail.cfm?ReleaseID=257543.

⁹ Arleen Jacobius, *Slow start, great hope for Nasdaq private exchange: Pensions & Investments*, SecondMarket (January 14, 2010). Available at: https://www.secondmarket.com/discover/news/slow-start-great-hope-fornasdaq-private-exchange.

¹⁰ Gregory Zuckerman, A Hot Idea Falls Short at Goldman, WSJ.com (April 7, 2011). Available at: http://online.wsj.com/article/SB10001424052748704587004576245101094450490.html.

¹¹ Elena Schwieger, Comment, *Redefining the Private Placement Market After Sarbanes-Oxley: Nasdaq's Portal and Rule 144A*, 57 Cath. U. L. Rev. 885 (2008).

¹² *Id*.

¹³About the PORTAL Alliance, Available at: http://www.portalalliancemarket.com/about_pa_content.aspx.

¹⁴ Anupreeta Das, Nasdaq, *Wall St Firms Join Forces for 144a Market*, Reuters (November 12, 2007). Available at: http://www.reuters.com/article/2007/11/12/sppage012-n12453209-oisbn-idUSN1245320920071112. The initial

GsTRUE and OPUS-5). 15 The financial difficulties of several of the firms involved, including Lehman Brothers and Bear Sterns, delayed the launch until September 2009 when nine banks agreed to list 144A or private company transactions. 16

Another marketplace, NYPPEX, has been active in the secondary private markets since 1998.¹⁷ According to the firm, they are "one of the world's leading private equity secondary intermediaries for single interest transactions having a minimum size of \$100,000 up to \$10 million [and]... help founders, key employees and individual investors achieve superior transaction speed and price execution, with minimal market impact." ¹⁸ The investment bank Friedman Billings Ramsey also entered the 144A transaction space in 1997 and, according to the firm, "has since been the dominant firm in the Rule 144A equity market. In the last ten years, the firm has completed nearly 10 times as many 144A transactions and raised nearly 10 times as much capital via these transactions as any other investment bank." ¹⁹

While the 144A market has been successful in supporting larger transactions, the focus on institutional investors resulted in very limited acceptance for smaller offerings, including those of venture-backed companies. ^{20,21,22} Grant Thorton hypothesizes that the absence of

twelve firms were: Bank of America, Bear Stearns, Citigroup, Credit Suisse, Deutsche Bank, Goldman Sachs, JPMorgan, Lehman Brothers, Merrill Lynch, Morgan Stanley, UBS, and Wachovia.

¹⁶ Arleen Jacobius, *Slow start, great hope for Nasdaq private exchange: Pensions & Investments*, SecondMarket (January 14, 2010) (The nine firms were: Bank of America, Merrill Lynch, Credit Suisse Group, Deutsche Bank AG, Citigroup Inc., Goldman Sachs Group Inc., JP Morgan Chase & Co., Morgan Stanley, UBS AG, and Wells Fargo Securities LLC). Available at: https://www.secondmarket.com/discover/news/slow-start-great-hope-for-nasdagprivate-exchange.

¹⁷ Our Company, NYPPEX Private Markets, http://nyppex.com/company.php (2011).

¹⁸ Brokerage, NYPPEX Private Markets, http://nyppex.com (2011).

¹⁹ Our History, FBR & Co, http://www.fbr.com/Company/FBR/History.aspx.

²⁰ Arleen Jacobius, Slow start, great hope for Nasdaq private exchange: Pensions & Investments, SecondMarket (January 14, 2010). Available at: https://www.secondmarket.com/discover/news/slow-start-great-hope-fornasdag-private-exchange.

²¹ Gregory Zuckerman, A Hot Idea Falls Short at Goldman, WSJ.com (April 7, 2011). Available at: http://online.wsj.com/article/SB10001424052748704587004576245101094450490.html.

²²Jay R. Ritter, *Equilibrium in the IPO Market* (April 25, 2011). Available at: http://ssrn.com/abstract=1822542.

"individual investors from the market is likely to undercut its ability to support small offerings, because large populations of small (retail) investors are what historically support liquidity and valuations in small cap stocks."²³

III. CURRENT PLAYERS

The traditional ad-hoc methods discussed in Section I continue to be the primary mechanism for transacting in private company shares. ²⁴ The ecosystem has broadened to include several additional avenues for the players involved. Secondary funds, exchange funds, secondary marketplaces, financial firm platforms, and Nasdaq-listed companies that provide indirect access to private company securities are discussed below.

a. Secondary Funds

There are several active secondary funds, including those managed by Industry Ventures, Millennium Technology Value Partners, Saints Capital, and W Capital Partners. ²⁵ Industry Ventures was founded in 2000 and has secondary funds that invest in venture-backed company shares by purchasing shares directly from founders, employees, investors, and general partners or by acquiring limited partnership interests. ^{26,27} Investments have included interests in Pandora,

_

²³ David Weild and Edward Kim, *Why are IPOs in the ICU?*, Grant Thornton White Paper. Available at: http://www.gt.com/staticfiles/GTCom/files/GT%20Thinking/IPO%20white%20paper/Why%20are%20IPOs%20in%2 0the%20ICU_11_19.pdf.

²⁴ Chris Kelley, *Panel – Private Company Stock Market – Friend or Foe?*, SecondMarket Capitalyze 2011 Conference, San Francisco. (May 11, 2011). Video available at: https://www.secondmarket.com/discover/capitalyze.

²⁵Darian M. Ibrahim, *The New Exit in Venture Capital*, University of Wisconsin Legal Studies Research Paper No. 1137 (October 7, 2010). Available at: http://ssrn.com/abstract=1688982.

²⁶ Focusing on Inefficiencies in Venture Capital, Industry Ventures, http://www.industryventures.com/home.html.

²⁷ Founders, Management & Early Investors, Industry Ventures, http://www.industryventures.com/founders_early investors.html.

Facebook, and Twitter.²⁸ In July 2011, Industry Ventures closed its sixth secondary fund (\$400 million).

Millennium Technology Value Partners develops alternative liquidity programs in partnership with venture-backed companies. ^{29,30} It launched its current strategy in 2002 and closed its most recent fund (\$280 million) in April 2010. ^{31,32} Investments have been made in over 300 companies including Facebook, Twitter, and Zappos. ³³ Saints Capital launched in 2000 and provides liquidity for private company investors through customized transactions. ³⁴ Saints Capital has invested in high-growth industries such as software, internet, healthcare and business services. ³⁵ W Capital Partners was formed in 2001 and provides secondary liquidity in several categories including growth and venture capital. ^{36,37} Investments include Internet, communications and infrastructure, life sciences, and software and services companies. ³⁸

b. Exchange clubs

Several creative alternatives have developed to satisfy the need for liquidity in smaller secondary offerings. In December 2009 in London and October 2010 in the United States, the Founders Club was launched to allow company founders to swap part of their future income

²⁸ Sam Sutton, *Industry Ventures raises \$400m for secondaries: The San Francisco secondaries firm exceeded its sixth fund's \$300m target by attracting new LPs and re-ups*, Private Equity International (July 11, 2011). Available at: http://www.industryventures.com/pdf/PEI62068.pdf.

²⁹ Overview, Millennium Technology Value Partners, http://mtvlp.com/overview (2012).

³⁰ Dan Burstein, *Panel - Secondary Transaction Mechanics and Primer*, SecondMarket Capitalyze 2012 Conference, New York (February 15, 2012). Video available at: https://www.secondmarket.com/discover/event-replay-capitalyze-east.

³¹ Millennium Technology Value Partners, CrunchBase, http://www.crunchbase.com/financial-organization/millennium-technology-ventures.

³² Millennium Technology Value Partners II, L.P. Closes on \$280 Million for New Fund, Millennium Technology Value Partners Selected Highlights of Media Coverage, http://www.mtvlp.com/files/news/Media%20Coverage%202010% 20Press%20Release.pdf (April 2010).

³³ Overview, Millennium Technology Value Partners, http://mtvlp.com/overview (2012).

³⁴ Overview, Saints VC, http://www.saintsvc.com/about/overview (2012).

³³ Id.

³⁶ W Capital Partners, http://wcapgroup.com (2011).

³⁷ All Investments, W Capital Partners, http://wcapgroup.com/PortfolioCompanies/tabid/59/Default.aspx (2011).

streams for ownership in the fund and the potential for more immediate liquidity than their individual companies could provide. Entrex's "TIGRcubTM" structure offers a similar service that provides "Investors with monthly income, liquidity and investment returns that are not based on exit events, or exposed to the volatility of the equity capital markets—all while providing Issuers a non-dilutive capital solution with risk-adjusted pricing simulating either debt or equity structures."

c. Marketplaces

i. SecondMarket

SecondMarket, which initially provided a liquidity solution for restricted securities in public companies, began transacting in private company shares in 2008 and launched its private company marketplace in mid-2009. ⁴² The popularity of Facebook and its early presence in the marketplace has created significant positive publicity for SecondMarket. ⁴³ SecondMarket completed \$558 million in private company transactions in 2011 (a 55% increase from the previous year) and over \$1 billion since 2008. ⁴⁴ Nearly 15,000 accredited investors are on the platform with over \$6 billion in indications of interest in 2011. ⁴⁵

SecondMarket earns a fee of at least \$2,500 for each completed transaction. The fee is "determined on a case-by-case basis depending on many factors, including, but not limited, to

³⁹ About The Founders Club, The Founders Club, http://founders-club.com/about-the-founders-club.html.

⁴⁰ Sell Shares for Cash, The Founders Club, http://founders-club.com/about-the-founders-club/sell-shares-for-cash-direct-secondaries.html.

⁴¹ About Us, Entrex, http://www.entrex.net/about_us.shtml.

⁴² Company Overview, SecondMarket Holdings Inc., https://www.secondmarket.com/about-us?t=fl (2012).

⁴³ According to M. Adam Oliveri, Managing Director – Private Company Market, SecondMarket, as of February 15, 2012, Facebook continued to generate the largest volume of transactions on SecondMarket. M. Adam Oliveri, *Panel - The Secondary Market Big Picturer*, SecondMarket Capitalyze 2012 Conference, New York (February 15, 2012). Video available at: https://www.secondmarket.com/discover/event-replay-capitalyze-east.

⁴⁴ SecondMarket's 2011 Year End Private Company Report, SecondMarket Holdings Inc. (January 19, 2012). Available at: https://www.secondmarket.com/discover/reports/secondmarkets-2011-year-end-private-company-report.

⁴⁵ *Id*.

the asset type, value of the asset, and complexity of the transaction." The minimum transaction size is \$100,000, which SecondMarket feels is necessary to justify the fixed costs involved. 48 In addition to SecondMarket's commission, transaction costs include an opinion letter of the seller's counsel that the private placement exemption from registration applies (\$2,500 for small transactions, more for larger) and potentially transfer fees required by the company to cover the administrative costs of transferring shares from seller to buyer. ⁴⁹

Initially, SecondMarket did not require the consent of the issuer, but their model has evolved. Now SecondMarket designs "customized liquidity program[s]" for the company and considers the company as their customer.^{50,51} Companies are allowed to determine how the marketplace for their shares is structured. The companies decide who may sell to whom (e.g., only former employees to existing shareholders), the number of shares that can be sold, the transaction frequency (e.g., weekly, or, in most cases quarterly or annually), and the pricing structure (e.g., a negotiated one-off transaction vs. auction).⁵² Each company is audited and required to provide financial information to eligible buyers and sellers through a secure data room.⁵³

⁴⁶ SecondMarket Admin, How does SecondMarket make money?, SecondMarket Holdings Inc.,

http://support.secondmarket.com/entries/351048-how-does-secondmarket-make-money (December 06, 2010).

⁴⁷ SecondMarket Admin, *Is there a minimum transaction size for buying securities through SecondMarket?*, http://support.secondmarket.com/entries/350710-is-there-a-minimum-transaction-size-for-buying-securitiesthrough-secondmarket (December 06, 2010). ⁴⁸ Id.

⁴⁹ Id.

⁵⁰ Jeremy Smith, *Presentation – A Deep Dive into Secondary Market Mechanics,* SecondMarket Capitalyze 2011 Conference, San Francisco. (May 11, 2011). Video available at: https://www.secondmarket.com/discover/capitalyze.

⁵¹ Tom Johansmeyer, *The Differences Between SecondMarket and SharesPost According to Their CEOs*, Business Insider (December 1, 2011). Available at: http://www.businessinsider.com/the-differences-betweensecondmarket-and-sharespost-according-to-their-ceos-2011-12.

⁵² The Future of Capital Formation: Hearing Before the House Committee on Government and Oversight Reform, 112th Congress (May 10, 2011) (statement of Barry Silbert, CEO, SecondMarket). Available at: http://oversight.house.gov/images/stories/Testimony/5-10-11_Barry_Silbert_Capital_Formation_Testimony.pdf. ⁵³ The Future of Capital Formation: Hearing Before the House Committee on Government and Oversight Reform, 112th Congress (May 10, 2011) (statement of Mary Schapiro, Chairman, Securities and Exchange Commission).

Consumer web and social media transactions dominate on SecondMarket, making up 61.4% of transactions in 2011. 54 Figure 1 provides a detailed breakdown of the 2011 transactions by industry. A typical company on the platform has at least \$20 million in revenue and a market capitalization of \$100 million, is four or more years old, has received at least Series B funding, and has more than fifty shareholders. 55

COMPLETED TRANSACTIONS BY INDUSTRY 0.2% Communications \$1.0MM 0.2% Alt. Energy/CleanTech \$1.0MM 0.7% Software \$4.1MM 0.9% \$5.2MM 61.4% 2.2% Business Products and Services \$12.4MM insumer Web and Social Media £343.1MM 4.8% Retailing and Commerce \$26.7MM 7.4% Financial Services \$41.2MM Consumer Products and Services \$123.7MM

Data reflects full year 2011 as of December 31, 2011

Source: SecondMarket

Please Note: All numbers have been rounded to the nearest tenth of a percent. Some graphs may not add up to 100%.

Figure 1⁵⁶

Available at: http://oversight.house.gov/images/stories/Testimony/5-10-

¹¹ Schapiro Capital Formation Testimony.pdf

⁵⁴ SecondMarket's 2011 Year End Private Company Report, SecondMarket Holdings Inc. (January 19, 2012). Available at: https://www.secondmarket.com/discover/reports/secondmarkets-2011-year-end-private-companyreport.

⁵⁵ Jamie Hutchinson, *Panel - Secondary Transaction Mechanics and Primer,* SecondMarket Capitalyze 2012 Conference, New York (February 15, 2012). Video available at: https://www.secondmarket.com/discover/eventreplay-capitalyze-east.

⁵⁶ SecondMarket's 2011 Year End Private Company Report, SecondMarket Holdings Inc. (January 19, 2012). Available at: https://www.secondmarket.com/discover/reports/secondmarkets-2011-year-end-private-companyreport.

Institutional buyers were parties in 72.8% of the \$558 million in transactions. Figure 2 provides a more detailed breakdown on the type of institutional buyers on SecondMarket.

COMPLETED TRANSACTIONS BY BUYER TYPES INSTITUTIONAL BUYERS, BY DOLLAR VALUE BUYERS TYPES, BY DOLLAR VALUE 1.6% 0.5% Private Equity Funds \$8.6MM Other \$6.6MM \$2.1MM Corporations \$9.6MM 3.0% Mutual Funds \$12.0MM 4.3% Venture Capital Funds \$17.5MM Secondary Funds \$35.3MM 16.6% Hedge Funds \$67.4MM 29.6% Family Offices \$120.3MM 31.3% Managers Asset Mar \$127.4MM

Data reflects full year 2011 as of December 31, 2011 Source: SecondMarket

Please Note: All numbers have been rounded to the nearest tenth of a percent. Some graphs may not add up to 100%.

Figure 2⁵⁷

A large majority of sellers in 2011 were ex-employees (79.3% by dollar value). Employees (11.1%), investors (3.7%), founders (0.4%), and others (5.5%) make up the remainder. ⁵⁸

In March 2011, SecondMarket launched a "watching" feature to provide investors with a way of tracking companies of interest.⁵⁹ As of January 26, 2012, there were 18,716 companies available for watching on SecondMarket; however, fewer than a third (6,011) had one or more watchers.⁶⁰ As illustrated in Figure 3, the majority of companies have relatively few watchers.

⁵⁷ *Id*.

⁵⁸ *Id*.

⁵⁹ Id

⁶⁰ Search Companies, SecondMarket Holdings Inc., https://www.secondmarket.com/private-company-search.

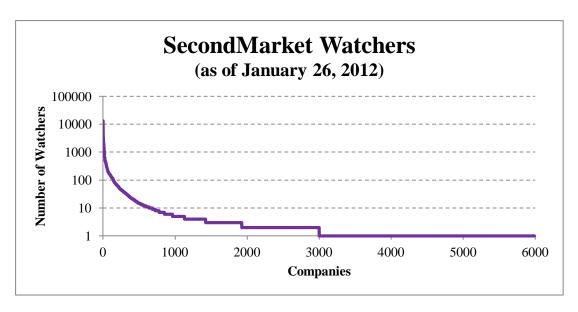


Figure 3⁶¹

The top ten companies watched as of January 26, 2012 were Facebook (13,296 watchers), Twitter (7,254), Foursquare (3,722), Dropbox (3,534), Yelp (2,929), Gilt Group (2,310), Hulu (2,258), Square (2,229), LivingSocial (2,178), and Craigslist (1,962). 62

ii. SharesPost

SharesPost was founded in early 2009 and, per the company, connects over 86,000 institutional and individual investors with over \$1 billion worth of private company shares. ⁶³ SharesPost is focused exclusively on private company transactions (SecondMarket, on the other hand, handles several categories of illiquid assets). As of November 2011, SharesPost was handling four trades per day and had completed transactions for forty different companies in 2011. ⁶⁴

⁶³ About Us, SharesPost Inc., https://www.sharespost.com/pages/about.

⁶¹ Data from *Search Companies*, SecondMarket Holdings Inc., https://www.secondmarket.com/private-company-search.

⁶² Id.

⁶⁴ Interview - Weir Sees `Explosive' Growth in Secondary Markets, The Washington Post (November 9, 2011). Video available at: http://www.washingtonpost.com/business/weir-sees-explosive-growth-in-secondary-markets/2011/11/09/gIQAjDnt6M_video.html.

SharesPost uses FINRA-registered specialists to assist in consummating transactions.

The specialists charge a 3% commission on the transaction value (minimum of \$5,000). 65 U.S.

Bank is available as escrow agent and charges \$1,500 to both buyer and seller for each transaction. 66 The minimum sales price on SharesPost is \$25,000. 67 Companies traded on SharesPost are usually valued at \$100 million or more, have at least \$10 million in revenue, and were founded at least 5 years ago. 68

Unlike SecondMarket, SharesPost does not require the involvement of the company whose shares are transacted. Companies that choose to be involved are able to control who buys (e.g. only institutional buyers or certain individuals) and who sells, when transactions occur, and under what terms.⁶⁹

SharesPost does not provide reports summarizing the types of companies transacted on its platform. However, based on the data that is provided, SharesPost hosts a large number of cleantech/energy transactions. On January 26, 2012, there were 23 companies with buy or sell offers available on SharesPost. SharesPost categorizes the companies as cleantech/energy (5 listed), consumer (3), software (3), enterprise (2), retail (2), web (2), financial services (2), social (2), advertising & marketing (1), biotech (1), healthcare (0), media & online content (0), and telecom/hardware (0). Facebook is the most commonly traded company on SharesPost. There have been over 200 Facebook transactions since August 20, 2009.

In addition to providing transaction data via its website and Bloomberg terminals,

SharesPost has made efforts to provide additional information and transparency through its

⁶⁵ Sellers FAQs, SharesPost Inc., https://www.sharespost.com/pages/faqs.

^{ьь} Id.

b′ Id

[™] Id.

⁶⁹ Sharespost Private Investor Portals, SharesPost Inc., https://www.sharespost.com/pages/company-benefits (2012)

⁷⁰ Data was gathered from SharesPost.com and Bloomberg.

"SharesPost Venture-Backed Index" and research reports. The index aggregates transaction data, current posts on the marketplace, and research-based valuation estimates for seven companies. The index provides some basis for determining trends in the secondary marketplace for private company shares. SharesPost also makes available a large number of research reports, which typically include an overview of the company's products, markets, and competitors, financial information, forecasts, and valuations. These reports are designed to assist buyers and sellers with their investment decisions (with disclaimers). However, questions have been raised regarding the independence of these reports. Significant potential issues remain with the level of information provided on all the secondary markets.

iii. Xpert Financial

Xpert Financial was founded in early 2009 with the support of well-known venture capitalist Tim Draper, who is chairman of the company's board. Xpert Financial has not disclosed information on its transactions to the extent of SharesPost or SecondMarket and more tightly controls login access to its site (which is limited to shareholders, companies, accredited investors, and qualified institutional buyers).

Xpert Financial uses a registered broker-dealer subsidiary, Xpert Securities, to provide an online trading platform called Xpert ATS for transacting in private company shares.⁷⁸ The platform supports both primary offerings and secondary trading. Shares are sold through either a

 $^{^{71}}$ As of March 13, 2012, the index companies are Bloom Energy, Eharmony, Facebook, Gilt Groupe, Linden Lab, Serious Energy, and Twitter.

⁷² Research, SharesPost Inc., https://www.sharespost.com/research.

⁷³ Usha Rodrigues, *Who's Buying on SharesPost? Who's Selling? Reply Hazy, Try Again*, The Conglomerate (January 6, 2012). Available at: http://www.theconglomerate.org/2012/01/whos-buying-on-sharespost-we-dont-know.html.

⁷⁴ Xpert Financial, CrunchBase, http://www.crunchbase.com/company/xpert-financial.

⁷⁵ *Leadership*, Xpert Financial, https://www.xpertfinancial.com/about/leadership.html.

⁷⁶ Register for an Account, Xpert Securities Inc., https://www.xpertsecurities.com/apply.

Matt Bowman, *Interview - Tim Draper unveils the XChange Marketplace*, Vator News (June 1, 2009). Video available at: http://vator.tv/news/2009-05-31-the-rise-of-the-secondary-markets.

⁷⁸ About Us, Xpert Financial Inc., https://www.xpertfinancial.com/about/about_us.html.

fixed-price offering or a modified Dutch auction.⁷⁹ Xpert Financial indicates that by using its "auto-execution technology", transactions can settle and clear in days rather than the weeks or months previously necessary.⁸⁰ Companies are given control over the market for their shares, including who can sell and who can buy.⁸¹ However, according to a February 3, 2012 Wall Street Journal article, Xpert Financial may have shifted its focus away from secondary transactions and towards primary.⁸² A subsequent Xpert Financial press release appears to have confirmed this shift; all of the examples of companies using its platform focused on primary capital raises (with exception of one that included a purchase from an existing rights holder in conjunction with a primary raise).⁸³

d. Recent Entrants

In 2011, several firms announced their plans to provide platforms for trading private company shares. These efforts are likely in response to the success demonstrated by SecondMarket and SharesPost. However, unlike SecondMarket and SharesPost, most of these new entrants are focused solely on institutional investors (with the exception of Wedbush Securities and Gate Technologies, which also service accredited individuals).

In February 2011, Gate Technologies announced the purchase of InfoExchange as a means for providing improved investment research to customers and an aid in its competition

_

⁷⁹ Xpert Private Offerings, Xpert Financial, https://www.xpertfinancial.com/products/products_xpo.html.

⁸⁰ Private Market Share Transactions Radically Streamlined, Press Release, Xpert Financial Inc. (April 29, 2011). Available at: https://www.xpertfinancial.com/about/press_release/auto_execute.html.

⁸¹ Xpert Financial Announces Fully-Electronic Alternative Trading System for Private Company Securities, Press Release, Xpert Financial Inc. (January 3, 2011). Available at: https://www.xpertfinancial.com/about/press release/first sec registered ats.html.

⁸² Rolfe Winkler, *Facebook's Painful Secondary Impact*, WSJ Online (February 3, 2012). Available at: http://online.wsj.com/article/SB10001424052970204662204577199220078140972.html.

⁸³ Xpert Financial Sees Growing Interest In Its Secondary Trading Platform, PEHUB citing Xpert Financial Press Release, http://www.pehub.com/140013/xpert-financial-sees-growing-interest-in-its-secondary-trading-platform (March 9, 2012).

with SecondMarket and Sharespost.⁸⁴ Gate Technologies hoped to centralize transactions through its electronic platform. However, a recent Wall Street Journal article indicates the company has had difficulty gaining traction. ^{85,86} Also in February, Mission Markets, a social impact investment firm, announced its first secondary offering of private company stock.⁸⁷

In October 2011, Cantor Fitzgerald, a financial services firm, announced that it was forming the Cantor Private Markets Group to offer clients the opportunity to invest in private company stock (as well as REITs and private equity and hedge fund interests). Liquidnet, a global institutional trading network, also announced in October 2011 that it was entering "the fast-growing market in private-company shares trading." Liquidnet indicated that it will focus on large institutional investors seeking access to high-growth companies and will work directly with private companies to establish liquidity programs. However, the executive hired to run Liquidnet's private company program resigned after just three months raising questions about the status of their program.

⁹⁰ Id.

⁸⁴ Nina Mehta and Jeff Kearns, *Gate Buys InfoEx as Private-Trading Rivalry Grows*, Bloomberg (February 7, 2011). Available at: http://www.bloomberg.com/news/2011-02-07/gate-buys-infoex-as-private-trading-rivalry-grows-correct-.html.

⁸⁵ *Id*.

⁸⁶ Rolfe Winkler, *Facebook's Painful Secondary Impact*, WSJ Online (February 3, 2012). Available at: http://online.wsj.com/article/SB10001424052970204662204577199220078140972.html.

⁸⁷ Mission Markets First to Facilitate Secondary Liquidity for Impact Investing Markets, Business Wire (February 15, 2011). Available at: http://www.businesswire.com/news/home/20110215005230/en/Mission-Markets-Facilitate-Secondary-Liquidity-Impact-Investing.

⁸⁸ Cantor Fitzgerald & Co. Announces the Expansion of Its Private Securities Business with the Formation of Cantor Private Markets, Press Release, Cantor Fitzgerald & Co. (October 6, 2011). Available at: http://www.cantor.com/press_releases/Cantor_Fitzgerald__Co_Announces_the_Expansion_of_Its_Private_Securities Business with the Formation of Cantor Private Markets .html.

⁸⁹ Liquidnet Launches Global Institutional Platform for Fast Growing Private-Company Shares Trading, Press Release, Liquidnet Holdings Inc. (October 17, 2011). Available at: http://liquidnet.com/docs/liquidnetBuzz/pressReleases/2011/Kerner%20Announcement%20FINAL.pdf.

⁹¹ Ari Levy and Chris Dolmetsch, *Lou Kerner Departs Liquidnet After Three Months on the Job*, BusinessWeek (January 24, 2012). Available at: http://www.businessweek.com/news/2012-01-24/lou-kerner-departs-liquidnet-after-three-months-on-the-job.html.

On December 1, 2011, Wedbush Securities, a full-service investment firm, announced the expansion of its Private Shares Group, which focuses on the social media space. 92 Wedbush creates tailored programs that allow existing and former employees, venture capitalists, private equity, and other investors to sell their shares. 93 Services are offered to both institutional and accredited investors. 94 Also in early December, the brokerage firm GFI Group announced that it launched a private shares group and will focus on the institutional side of the market. 95 Later in December, Knight Capital Group, a global financial services firm, announced that it had established a relationship with GreenCrest Capital Management, a research firm, to improve its ability to offer institutional clients access to trading in private companies. 96

e. Opportunities for Unaccredited Investors

The secondary market ecosystem has broadened to allow unaccredited investors an opportunity to invest indirectly. Unaccredited investors have access through a layer of professional investors.⁹⁷ For example, GSV Capital Corp. formed in September 2010 "as an externally managed, non-diversified closed-end management investment company", had its initial public offering on May 3, 2011, and now trades on Nasdaq (GSVC). 98 GSV Capital invests primarily in shares of private companies. GSVC Capital's January 6, 2012 Form N-2 lists the following companies in its portfolio: Bloom Energy, Chegg, Control 4, DreamBox

⁹² Wedbush Securities Expands Private Shares Group, Welcomes Emerging Growth, Internet, and Social Media Veteran, Press Release, Wedbush Securities (December 1, 2011). Available at:

http://www.wedbush.com/sites/default/files/pdf/2011.12.1.PRESS .HiringOfThomasWyman.FINAL .pdf. 93 *Id*.
94 *Id*.

⁹⁵ Telis Demos, *GFI launches private shares group*, The Financial Times (December 1, 2011). Available at: http://www.ft.com/intl/cms/s/0/7c10dfa0-1a00-11e1-b9d7-00144feabdc0.html#axzz1flKA2nDR.

⁹⁶ Liquidnet Launches Global Institutional Platform for Fast Growing Private-Company Shares Trading, Press Release, Liquidnet Holdings Inc. (October 17, 2011). Available at:

http://liquidnet.com/docs/liquidnetBuzz/pressReleases/2011/Kerner%20Announcement%20FINAL.pdf.

⁹⁷ Adam Oliveri, *Panel - The Secondary Market Big Picturer,* SecondMarket Capitalyze 2012 Conference, New York (February 15, 2012). Video available at: https://www.secondmarket.com/discover/event-replay-capitalyze-east.

⁹⁸ GSV Capital Corp., Quarterly Report (Form 10-Q) (November 10, 2011). Available at:

Learning, DropBox, Facebook, Gilt Groupe, Grockit, Groupon, Kno, debt tied to the value of Zynga, Serious Energy, SharesPost, Silver Spring Networks, StormWind, The EchoSystem, The rSmart Group, TrueCar, Twitter, ZocDoc, and Zoom Systems. GSVC's share price has remained relatively stable since its IPO (see Figure 4).

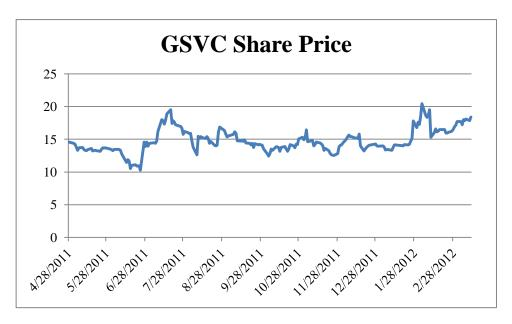


Figure 4⁹⁹

In December 2011, Keating Capital also began trading on Nasdaq (KIPO). ¹⁰⁰ Keating is a business development company focusing on pre-IPO investments in high growth companies. ¹⁰¹ Figure 5 illustrates the sectors and companies in which Keating Capital has invested. It has more recently invested in private companies Zoosk and Agilyx. ^{102,103}

⁹⁹ GSV Capital Corp (GSVC), Yahoo! Finance, http://finance.yahoo.com/q/hp?s=GSVC+Historical+Prices.

¹⁰⁰ Keating Capital Lists Shares on Nasdaq, Press Release, Keating Capital Inc. (December 12, 2011). Available at: http://keatingcapital.com/wp-content/uploads/2011/09/Nasdaq-Listing-Press-Release-12-09-11-FINAL.pdf.

Business Development Company with Pre-IPO Focus, Keating Capital Inc., http://keatingcapital.com.

¹⁰² Keating Capital Inc., Current Report (Form 8-K) (January 31, 2012). Available at: http://www.sec.gov/Archives/edgar/data/1444706/000115752312000377/a50149844.htm.

¹⁰³ Pre-IPO Investor Leads Agilyx Financing, Press Release, Keating Capital Inc. (December 19, 2011). Available at: http://keatingcapital.com/wp-content/uploads/2011/09/Press-Release-Agilyx-Investment-12-15-11-FINAL.pdf.

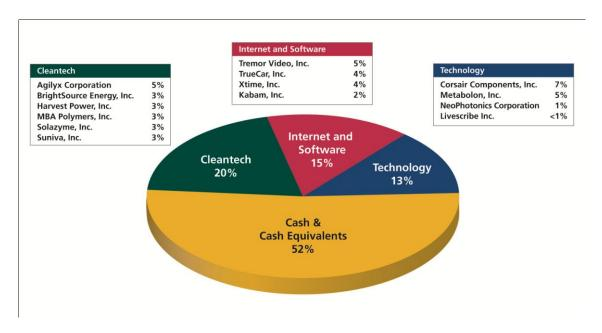


Figure 5 (source: Keating Capital, Inc.) 104

IV. MARKETPLACE RISKS AND BENEFITS

The rapid growth in secondary markets for private company shares is due in large part to the benefits available to both buyers and sellers. Secondary transactions can provide liquidity for shareholders at a time when the issuer is not ready for an exit. Buyers gain access to an alternative investment class. The benefits to both buyers and sellers, as well as the risks and benefits to the issuer, are discussed below.

a. Sellers

The liquidity needs of founders and employees are often not aligned with a company's needs. Personal situations, a desire for diversification, changes in employment, tax considerations and many other factors impact individuals in unique ways. ¹⁰⁵ Sale through a

¹⁰⁴ Portfolio Company Investment Allocation – Q4 2011, Keating Capital Inc., http://keatingcapital.com/portfolio-companies/portfolio-by-industry (2012).

Ken Sawyer, Zack Scott and Balazs Veress, A Guide to Secondary Transactions: Alternative Paths to Liquidity in Private Companies, Saints Capital (2010). Available at: http://www.saintsvc.com/wp-content/uploads/2011/11/Secondary_Marketing_Booklet_FINAL_VERSION-9.7.11.pdf.

secondary market allows individuals to secure the liquidity they need regardless of the issuer's particular needs at that time. This interim liquidity reduces the risk for the entrepreneurs and allows them to focus on growing the company, rather than personal financial issues. 106

The liquidity needs of venture capitalists also often differ from those of the issuer. Older vintage funds may wish to wind down their investments and return capital to their limited partners. 107,108 Early stage venture capitalists may seek to exit from larger companies so they can focus on earlier stage companies where they provide more value add. ¹⁰⁹ A fund may have insufficient reserves for a follow-on round and can sell to an investor with the capacity to make the additional investment. 110 A venture capitalist may disagree with a board's strategic direction or the fund's area of focus may have shifted. 111

b. Buyers

Buyers in the secondary markets benefit from access to investments that might not otherwise be available to them. Existing investors may wish to increase their stake in a company. 112 New investors may desire access that was not available in primary rounds. 113 Transaction costs are reduced allowing for more efficient allocation of buyers' capital.

¹⁰⁶ Paul Deninger, *Panel – The Secondary Market vs. Going Public,* SecondMarket Capitalyze 2011 Conference, San Francisco. (May 11, 2011). Video available at: https://www.secondmarket.com/discover/capitalyze.

¹⁰⁷ Ken Sawyer, Zack Scott and Balazs Veress, A Guide to Secondary Transactions: Alternative Paths to Liquidity in Private Companies, Saints Capital (2010). Available at: http://www.saintsvc.com/wpcontent/uploads/2011/11/Secondary_Marketing_Booklet_FINAL_VERSION-9.7.11.pdf.

¹⁰⁸ Hans Swildens, Venture Capital Secondary Funds – The Third Exit Option: A smart way to improve fund performance and unlock hidden value, Industry Ventures LLC White Paper (May 2008). Available at: http://www.industryventures.com/pdf/Venture Capital Secondaries White Paper.pdf.

¹⁰⁹ Duncan Davidson, *Panel - The Secondary Market Big Picturer, SecondMarket Capitalyze 2012 Conference, New* York (February 15, 2012). Video available at: https://www.secondmarket.com/discover/event-replay-capitalyze-

¹¹⁰ Ken Sawyer, Zack Scott and Balazs Veress, A Guide to Secondary Transactions: Alternative Paths to Liquidity in Private Companies, Saints Capital (2010). Available at: http://www.saintsvc.com/wpcontent/uploads/2011/11/Secondary Marketing Booklet FINAL VERSION-9.7.11.pdf. ¹¹¹ *Id*.

¹¹² Id.

¹¹³ *Id*.

c. Issuers

When handled appropriately, many of the advantages to sellers can translate into advantages for the issuer. Secondary transactions can be used to retain and motivate employees. The company benefits when employees are able to focus on company growth rather than personal financial concerns. The incentive value of equity compensation can become a stronger motivator when employees are able to cash out a portion of their shares. However, companies are understandably cautious about allowing existing employees to sell all of their shares. The fear is that employees will lose motivation and therefore companies limit sales to a percentage of vested shares. The on the other hand, where sales by former employees are unrestricted, existing employees may consider leaving if necessary to achieve liquidity. The sales into the control of the control of the control of their shares.

Issuers can benefit in several ways by bringing in new investors and removing old.

Unhappy investors can leave allowing for better board dynamics. The pressure to exit earlier than the issuer feels appropriate can be reduced if each investor is able to select their own timeline through the secondary market. The capitalization table can be cleaned up, which is of particular benefit for companies approaching the SEC's 500 shareholder limit (beyond which

114

¹¹⁴ Id

¹¹⁵ Panel – The Secondary Market vs. Going Public, SecondMarket Capitalyze 2011 Conference, San Francisco. (May 11, 2011). Video available at: https://www.secondmarket.com/discover/capitalyze.

Tom Sansone, *Panel - The Secondary Market – The Value Proposition*, SecondMarket Capitalyze 2012 Conference, New York (February 15, 2012) (limit liquidity to 10-25% of the vested amount). Video available at: https://www.secondmarket.com/discover/event-replay-capitalyze-east.

¹¹⁷ Annemarie Tierney, *Panel - Secondary Transaction Mechanics and Primer,* SecondMarket Capitalyze 2012 Conference, New York (February 15, 2012) (SecondMarket listed its own shares and allowed existing employees to sell up to 20% of their holdings. There were no limitations on the amount sold by ex-employees). Video available at: https://www.secondmarket.com/discover/event-replay-capitalyze-east.

¹¹⁸ Ken Sawyer, Zack Scott and Balazs Veress, *A Guide to Secondary Transactions: Alternative Paths to Liquidity in Private Companies*, Saints Capital (2010). Available at: http://www.saintsvc.com/wp-content/uploads/2011/11/Secondary_Marketing_Booklet_FINAL_VERSION-9.7.11.pdf ¹¹⁹ *Id*.

¹²⁰ Id.

there are enhanced reporting requirements similar to those of going public). ^{121,122} Secondary transactions can be conducted in concert with primary rounds, bringing in new investors through a secondary transaction who are also able to participate in follow-on primary rounds. ¹²³

Transactions in the secondary markets can bring added credibility to private companies that could raise the likelihood of later merger and acquisition transactions. The secondary markets can provide pricing validation and can also include a vetting process that has the potential to act as a preliminary filter for those seeking acquisition targets. The secondary markets can also allow companies to stay private longer, which can allow them to remain competitive (less disclosure is available to competitors) and focused on growth (rather than meeting public company requirements). 125

Secondary transactions normally require some level of information exchange (often to both buyers and sellers, many of whom are former employees), which can be a concern for issuers. Issuers also need to be wary of the SEC's 500 shareholder rule, which, if triggered, would require reporting similar to that of a public company. Prices from secondary transactions may need to be used in 409A valuations (an IRS regulation covering nonqualified deferred compensation, such as options) impacting the level of benefits available to

¹²¹Michael Pitts, *Panel - The Secondary Market – The Value Proposition*, SecondMarket Capitalyze 2012 Conference, New York (February 15, 2012). Video available at: https://www.secondmarket.com/discover/event-replay-capitalyze-east.

¹²² Ken Sawyer, Zack Scott and Balazs Veress, *A Guide to Secondary Transactions: Alternative Paths to Liquidity in Private Companies*, Saints Capital (2010). Available at: http://www.saintsvc.com/wp-content/uploads/2011/11/ Secondary_Marketing_Booklet_FINAL_VERSION-9.7.11.pdf

¹²³ Id.

¹²⁴ Michael Pitts, *Panel - The Secondary Market – The Value Proposition*, SecondMarket Capitalyze 2012 Conference, New York (February 15, 2012). Video available at: https://www.secondmarket.com/discover/event-replay-capitalyze-east.

¹²⁵ Ken Salgado and Ellen S. Bancroft, *The Benefits—and Risks—of Secondary Markets for Private Shares*, NVCA Today (October 24, 2011). Available at: http://nvcatoday.nvca.org/index.php/from-our-sponsors/the-benefitsand-risksof-secondary-markets-for-private-shares.html.

¹²⁶ Q&A: Small Business and the SEC, U.S. Securities and Exchange Commission, http://www.sec.gov/info/smallbus/qasbsec.htm (November 14, 2009).

employees. 127. These risks associated with secondary transactions are mitigated by the increasing level of company control over transactions.

V. WHY NOW

The benefits that secondary markets offer have gained importance in the last decade. A dramatic decrease in IPOs has persisted since 2001, as illustrated in Figure 6 below. ¹²⁸ This decrease and the associated increase in holding periods for shareholders have placed significant pressure on individuals seeking liquidity. ¹²⁹ These individuals make up a relatively large group of willing sellers. The tremendous success of the social media sector in the last few years, driven in large part by Facebook, has generated a group of willing buyers. This combination of willing buyers and willing sellers at a time when IPOs have become rare is a likely cause of the rise in secondary marketplaces. Because social media companies have been such a big driver of secondary market success, many question whether the secondary marketplaces will continue to thrive once the key social media companies have all gone public. ^{130,131,132}

-

 $^{^{127}}$ 409A Nonqualified Deferred Compensation Plans, IRS (May 4, 2011) http://www.irs.gov/retirement/article/0,,id=186222,00.html.

¹²⁸ The Future of Capital Formation: Hearing Before the House Committee on Government and Oversight Reform, 112th Congress (May 10, 2011) (statement of Mary Schapiro, Chairman, Securities and Exchange Commission). Available at: http://oversight.house.gov/images/stories/Testimony/5-10-

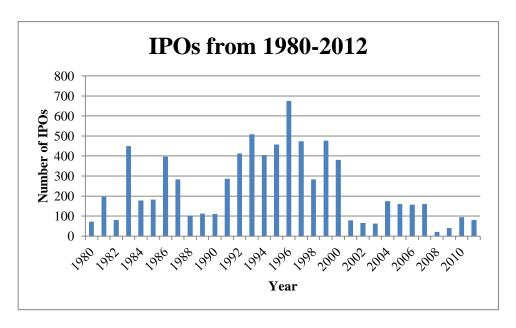
¹¹ Schapiro Capital Formation Testimony.pdf

Paul Deninger, *Panel – The Secondary Market vs. Going Public,* SecondMarket Capitalyze 2011 Conference, San Francisco. (May 11, 2011). Video available at: https://www.secondmarket.com/discover/capitalyze.

¹³⁰ Maureen Farrell, *Facebook IPO shrinks private trading market*, CNN Money (February 3, 2012). Available at: http://money.cnn.com/2012/02/03/markets/facebook second market/index.htm.

¹³¹ Steven Russolillo, What's Next For Private Stock Markets After Big Web IPOs?, WSJ Blogs (October 27, 2011). Available at: http://blogs.wsj.com/venturecapital/2011/10/27/whats-next-for-private-stock-markets-after-bigweb-ipos.

¹³² April Dembosky, *Facebook to be keenly missed by private markets*, Financial Times (February 6, 2012). Available at: http://www.ft.com/cms/s/0/493319b6-50ee-11e1-8cdb-00144feabdc0.html#axzz106xUPGj5.



Data source: Jay R. Ritter, Initial Public Offerings: VC-backed IPO Statistics Through 2011 (Dec 31, 2012). 133

Figure 6

VI. FROM SECONDARY MARKET TO IPO

There have been relatively few companies traded in the secondary marketplace that have gone IPO. For the five companies for which data is available, SharesPost, IPO, and subsequent Nasdaq prices are presented. ¹³⁴ As illustrated below, there is no clear path that share price takes through the process. The secondary market price is becoming a more important factor in pricing shares (particularly for option grants); several companies have made reference to secondary market prices in their registration statement (Form S-1) filings with the SEC.

a. Tesla Motors

Tesla Motors was one of the first companies to transition from secondary to public market. The path of Tesla Motor's share price through the transition is illustrated in Figure 7.

1 7

¹³³ Available at: http://bear.warrington.ufl.edu/ritter/IPOs2011VC-backed%20IPOs1912.pdf.

SharesPost is the only private company secondary marketplace that makes a significant portion of its transaction data available. SharesPost data was supplemented with information from Bloomberg and Internet searches.

The roughly \$10 secondary market price was followed by a \$17 IPO. The company then traded well above the IPO price for several days, dipped slightly below, then increased.

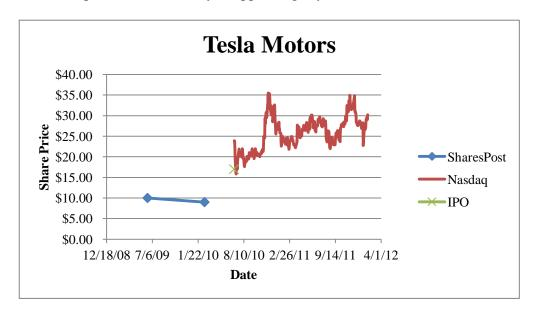


Figure 7

b. LinkedIn

LinkedIn represents another successful secondary to public market transition, as illustrated in Figure 8. The secondary market price increased steadily to over \$30, the IPO was priced above at \$45, and then the Nasdaq price increased dramatically, closing at over \$94 the first day (some would argue, a case of too much underpricing). ¹³⁵

23

_

¹³⁵ Joe Nocera, *Was LinkedIn Scammed?*, New York Times (May 20, 2011). Available at: http://www.nytimes.com/2011/05/21/opinion/21nocera.html?_r=1.

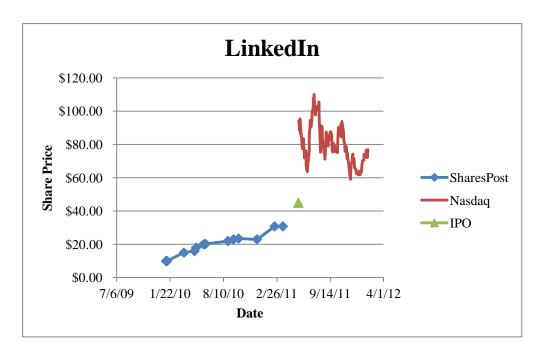


Figure 8

c. Fusion-io

Fusion-io followed a path similar to LinkedIn (see Figure 9). The company traded at \$15 in the secondary marketplace, went IPO at \$19, and closed it first day at \$22.5.

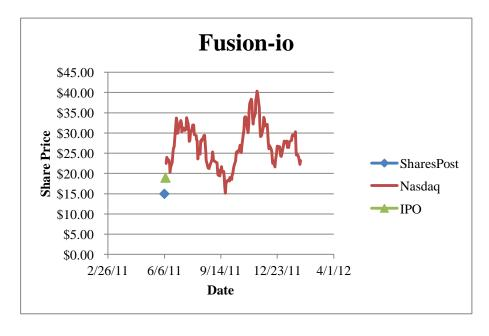


Figure 9

d. Jive Software

Jive Software's IPO was priced at \$12, below its secondary market price of \$12.50 roughly six months earlier (see Figure 10). Unfortunately, secondary market prices closer to the IPO were unavailable. Following the IPO, the company's price jumped to over \$15.

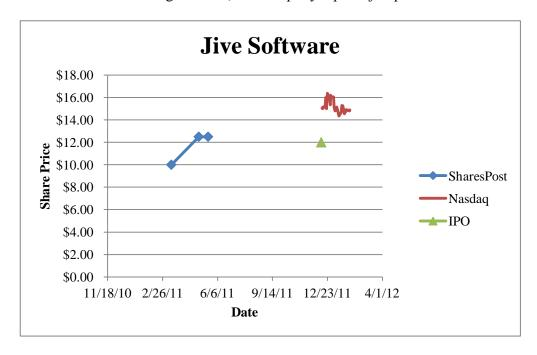


Figure 10

e. Zynga

Zynga's IPO price was set substantially below its secondary market price. After steadily rising to \$20 on SharesPost, Zynga went IPO at \$10, and then had a \$9.50 first day close on Nasdaq, as illustrated in Figure 11.

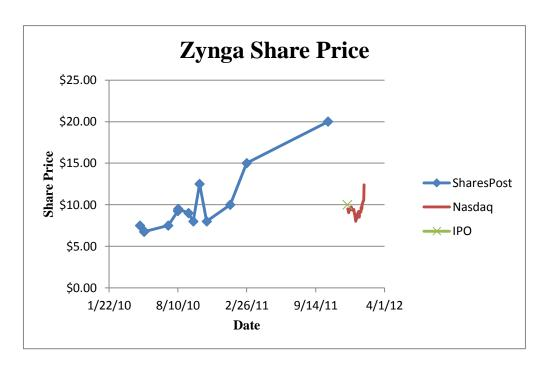


Figure 11

f. Registration Statements (Form S-1)

Several recent SEC registration statement filings (Form S-1) make reference to transactions taking place on secondary markets, indicative of the growing influence of these transactions and their use in valuation of common stock. Brightcove Inc., for example, stated in its August 24, 2011 S-1 filing that both management and the board believe that "secondary transaction made by nonemployee investors" and a "contemporaneous valuation…are the best indicators of the fair value of our common stock" for purposes of valuing certain stock options. ^{136,137}

In its listing of risks in its S-1 filing, LinkedIn Corporation states that "[p]rior to this offering, there has been no public market for our Class A common stock, and there has been no public market for our Class B common stock other than the limited trading that has occurred on

¹³⁶ Brightcove Announces Pricing of Initial Public Offering, Press Release, Brightcove (February 17, 2012). Available at: http://investor.brightcove.com/releasedetail.cfm?ReleaseID=649556.

¹³⁷ Brightcove Inc., Registration Statement (Form S-1) (August 24, 2011). Available at: http://www.sec.gov/Archives/edgar/data/1313275/000119312511230151/ds1.htm.

alternative online markets, such as SecondMarket and SharesPost, which has been occurring on a speculative basis." Jive Software indicated in its S-1 filing that the company had adjusted the weighting of certain scenarios in it valuation "due to the increased number of secondary transactions in our common stock" Jive Software relied "more heavily on market indicators as opposed to income approach metrics. Market indicators include both secondary market transactions and estimates of future revenue multiples." ¹³⁹ Jive Software also made reference to the volume and pricing of specific secondary market transactions.

Zynga's S-1 discussed the significant number of secondary transactions in its common stock that occurred since the fourth quarter of 2009 and how their pricing "was the primary basis for determining the fair value of our common stock and Series Z preferred stock...." Zynga's board determined the terms of the transactions "approximated those that would be obtained in an arms-length transaction" where the participants "included highly knowledgeable, informed and sophisticated parties as both buyers and sellers...." Zynga also made reference to the volume and pricing of several transactions involving purchases from current employees and early investors.

Facebook's S-1's only reference to secondary markets is in its discussion of "an inquiry into secondary transactions involving the sale of private company securities as well as the number of our stockholders of record" by the Enforcement Division of the Securities and

 $^{^{138}}$ Jive Software Inc., Registration Statement (Form S-1) (August 24, 2011). Available at: http://www.sec.gov/Archives/edgar/data/1462633/000119312511231091/ds1.htm. 139 Id

¹⁴⁰ *Id*.

 $^{^{141}}$ Zynga Inc., Registration Statement (Form S-1) (July 1, 2011). Available at: http://www.sec.gov/Archives/edgar/data/1439404/000119312511180285/ds1.htm. 142 $_{Id}$

¹⁴³ *Id*.

Exchange Commission (SEC).¹⁴⁴ Yelp notes in its S-1 risks, which were also noted by LinkedIn: "These markets are speculative, and the trading price of our securities on these markets is privately negotiated. We cannot assure you that the price of our Class A common stock will equal or exceed the price at which our securities have traded on these private secondary markets."¹⁴⁵

VII. PREDICTIVE VALUE OF SECONDMARKET WATCHERS

The increasing importance of secondary markets makes them a potentially useful source of data for predicting the pricing of companies' IPOs. As discussed above, in March 2011 SecondMarket launched its "watcher" feature to provide investors with a way of tracking companies of interest. I conduct a regression analysis to identify correlations between the number of watchers just prior to an IPO and the short-term change in share price after IPO.

a. Regression Analysis of 2011 IPOs

There were 42 venture-backed IPOs in the United States in 2011. SecondMarket began its watcher program in March, so the following analysis focuses on the 28 venture-backed companies that went public between April and December 2011. Monthly watcher data for these companies was provided by SecondMarket. The number of watchers just before the IPO was estimated as the average number of watchers at the start of the month in which the IPO occurred

28

¹⁴⁴ Facebook Inc, Registration Statement (Form S-1) (February 1, 2012). Available at: http://www.sec.gov/Archives/edgar/data/1326801/000119312512034517/d287954ds1.htm.

Yelp Inc., Registration Statement (Amendment No. 3 to Form S-1)(February 3, 2012). Available at: http://www.sec.gov/Archives/edgar/data/1345016/000119312512039103/d245328ds1a.htm.

¹⁴⁶ R. Ritter, *Initial Public Offerings: VC-backed IPO Statistics Through 2011* (Dec 31, 2012). Available at: http://bear.warrington.ufl.edu/ritter/IPOs2011VC-backed%20IPOs1912.pdf. A special thanks to Professor Jay Ritter for his advice and assistance with the IPO data.

¹⁴⁷ A special thanks to Aishwarya Iyer of SecondMarket for providing the monthly watcher data.

and the start of the subsequent month.¹⁴⁸ Companies are not removed from a watchlist after IPO unless actively requested by a user so this average is expected to yield a very good estimate of the number of watchers just before IPO.

I regress the 1-day, 5-day, and 20-day change in share price from the IPO offer price on the estimated number of watchers on SecondMarket just before the IPO. The change in share price is calculated by subtracting the IPO offer price from the Nasdaq closing price one, five, and twenty days after IPO and then dividing by the IPO price. The data do not support a linear relation between the number of watchers and subsequent share price changes (p-values greater than 5%). This is understandable: an additional watcher on Facebook (with thousands of watchers) would not be expected to have the same impact as the addition of a watcher to a company with no or just a few watchers.

When I instead regress the 1-day change in share price on the log of the number of watchers (plus one to address companies with zero watchers), I find statistically significant results:

1-day percent change = $0.0699 + 0.107 \log(\text{watchers}+1)$

with an R-squared of 26.3% and a p-value on the coefficient of interest of 0.005. Figure 12 plots the 1-day percent change versus log(watchers+1) and shows the relatively strong correlation between the two, particularly at lower numbers of watchers. In contrast, the log of the number of watchers is not significantly related to share price changes over longer (5-day and 20-day) windows.

29

¹⁴⁸ For example, Zynga's IPO was December 15, 2011. The number of watchers on December 1, 2011 was 5216 and the number on January 1, 2012 was 5276. The number of watchers on the IPO date was estimated as the average, or 5246.

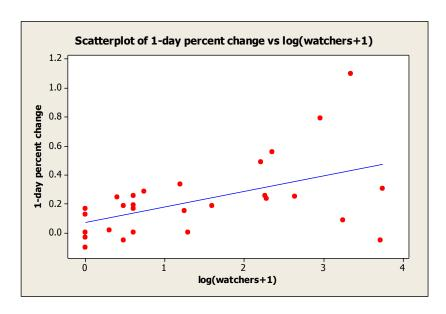


Figure 12

My one-day regression is influenced by an outlier, LinkedIn, whose share price jumped over 100% on the first day of trading. Removing the LinkedIn outlier results in the following regression equation:

1-day percent change = 0.0920 + 0.0720 log(watchers+1)

with an R-squared of 18.8% and a p-value of 0.024. Figure 13 plots the 1-day percent change versus log(watchers+1) with LinkedIn removed.

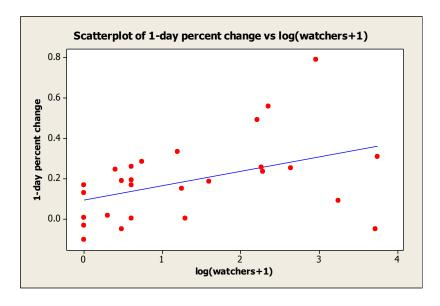


Figure 13

b. Updated Regression with 2012 IPOs

As of March 13, 2012 there have been approximately 13 venture-backed IPOs in 2012. I gathered watcher data from SecondMarket.com for each of these companies for the day before IPO. When the 2012 venture-backed IPOs are included in the regression, the estimated correlation between the number of watchers and the share price increase on the first day of trading increases from 0.0720 to 0.0893, with a p-value close to zero:

1-day percent change = $0.0619 + 0.0893 \log(\text{watchers}+1)$

Figure 14 plots the 1-day percent change versus log(watchers+1) with the 2012 venture-backed IPO data included.

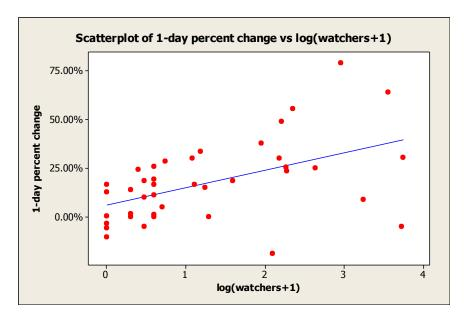


Figure 14

The correlation between the number of watchers and the first-day change in price indicates that SecondMarket watcher data may be a useful factor for investment banks to consider when setting a company's IPO price.

VIII. CONCLUSION

The rapidly evolving marketplace for private company shares has seen the emergence of many new players in the last few years. This trend is expected to continue, particularly as regulatory issues are addressed and changes to the legislative framework are considered. ^{149,150} Secondary marketplaces will likely play a key role in companies' decisions on if and when to go public. Transaction pricing and other secondary market data are expected to become a more critical factor in IPO pricing and in valuing options for 409A purposes.

_

(March 2012). Available at: http://www.morganlewis.com/pubs/BF-WhitePaper_Legislative RegulatoryProposals March2012.pdf.

 ¹⁴⁹ Randall Smith and Jean Eaglesham, SEC Cracks Down on Pre-IPO Trading, Wall Street Journal (March 14, 2012).
 Available at: http://online.wsj.com/article/SB10001424052702304692804577281844105719500.html.
 150 Legislative and Regulatory Proposals Affecting Capital Raising, Morgan, Lewis & Bockius LLP White Paper

ACKNOWLEDGEMENTS

I wish to express my thanks to Professors Alexander Ljungqvist and William Silber of the NYU

Stern Department of Finance for their valuable advice and guidance.