

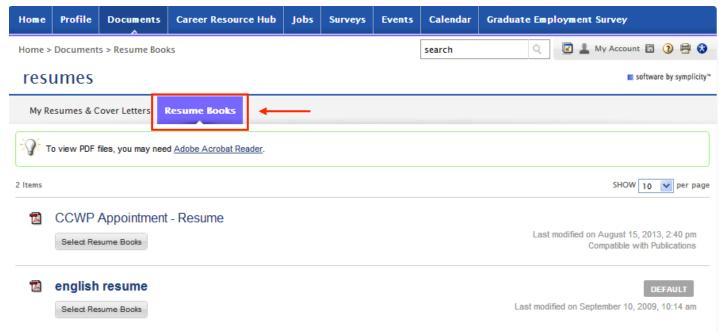
How to Add Your Resume to the Langone and Executive MBA Resume Book

You must already have a resume uploaded to Career Account in order to submit it to the resume book. For instructions on how to access Career Account, please refer to the **How to Access Career Account (Students)** guide. Resumes may be up to two pages in length. You can update your resume at any time. If you have not yet uploaded a resume to Career Account, please refer to the **How to Upload a Document to Career Account** guide.

STEP 1: On your Career Account homepage, select **Documents**.



STEP 2: Select Resume Books.



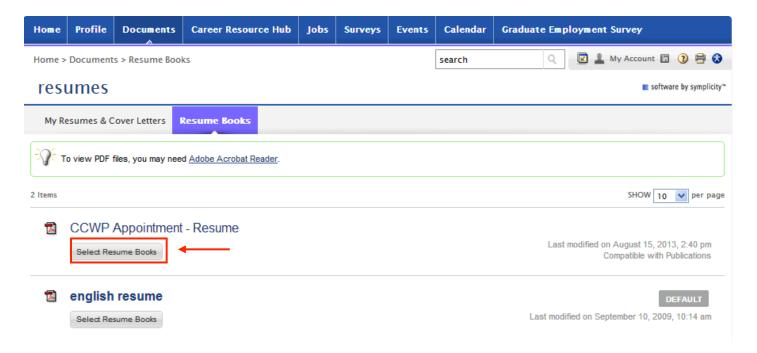
Visit the CCWP

Henry Kaufman Management Center, 44 West 4th Street; 4th Floor Suite 4-140

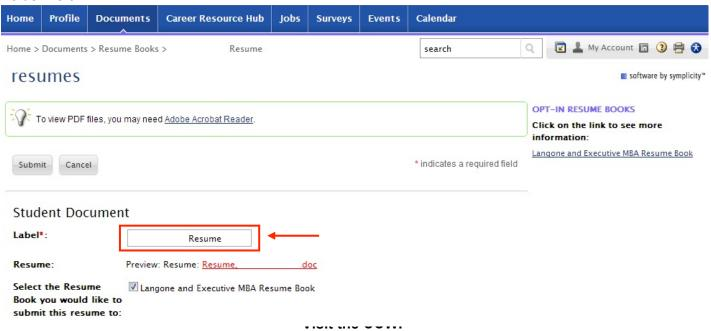
Office Hours



STEP 3: Select the resume that you would like to submit to the Langone and Executive MBA Resume Book.



STEP 4: You will be directed to the resume submission page. You can rename your resume in the **Label** field.

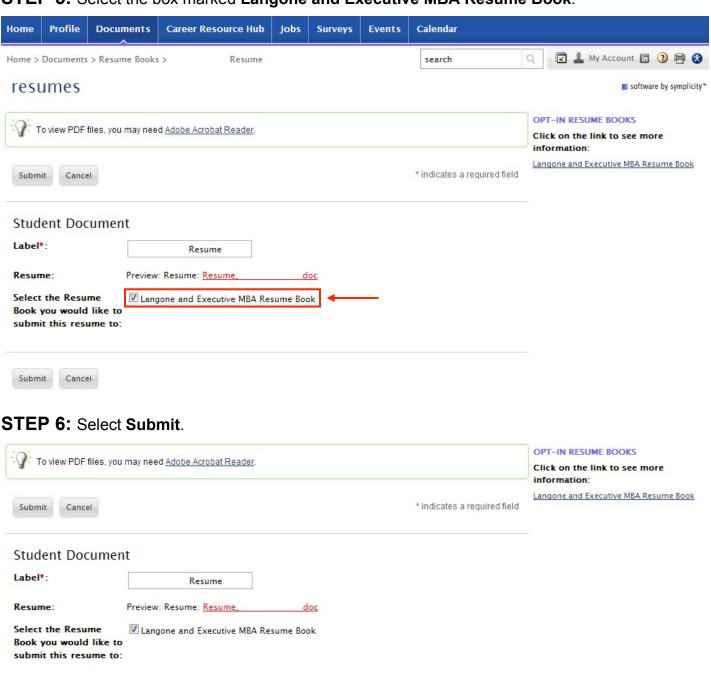


Henry Kaufman Management Center, 44 West 4th Street; 4th Floor Suite 4-140

Office Hours



STEP 5: Select the box marked Langone and Executive MBA Resume Book.



Visit the CCWP

Submit

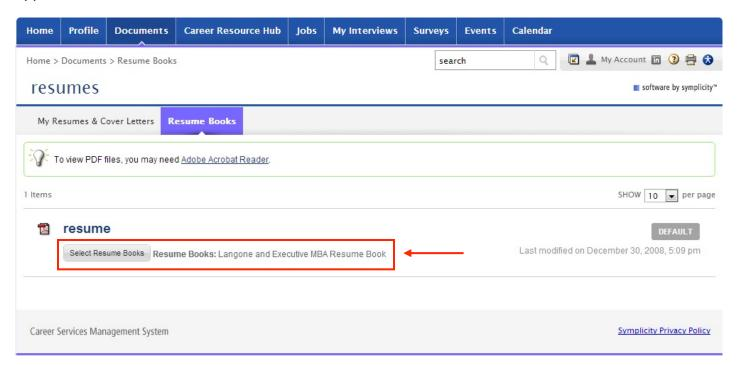
Cancel

Henry Kaufman Management Center, 44 West 4th Street; 4th Floor Suite 4-140

Office Hours



STEP 7: After your document has been successfully submitted, the title of the resume book will appear next to the **Select Resume Books** button.



Note: Be advised that your current employer may have access to this book. We do not disclose a list of companies or recruiters who have requested access.

If you have any further questions, please call the CCWP at 212.998.0235 or e-mail us at ccwp@stern.nyu.edu.

We look forward to working with you throughout your personal career journey!

Visit the CCWP

Henry Kaufman Management Center, 44 West 4th Street; 4th Floor Suite 4-140